INTEGRATED DOUBLE DISHDRAWER

PLANNING GUIDE

DD24DI9 N | DD24DHI9 N DD24DTI9 N DD24DTX6I1 | DD24DTX6HI1

PLANNING GUIDE | INTEGRATED DOUBLE DISHDRAWER

DD24DI9 N | DD24DHI9 N | DD24DTI9 N | DD24DTX6I1 | DD24DTX6HI1

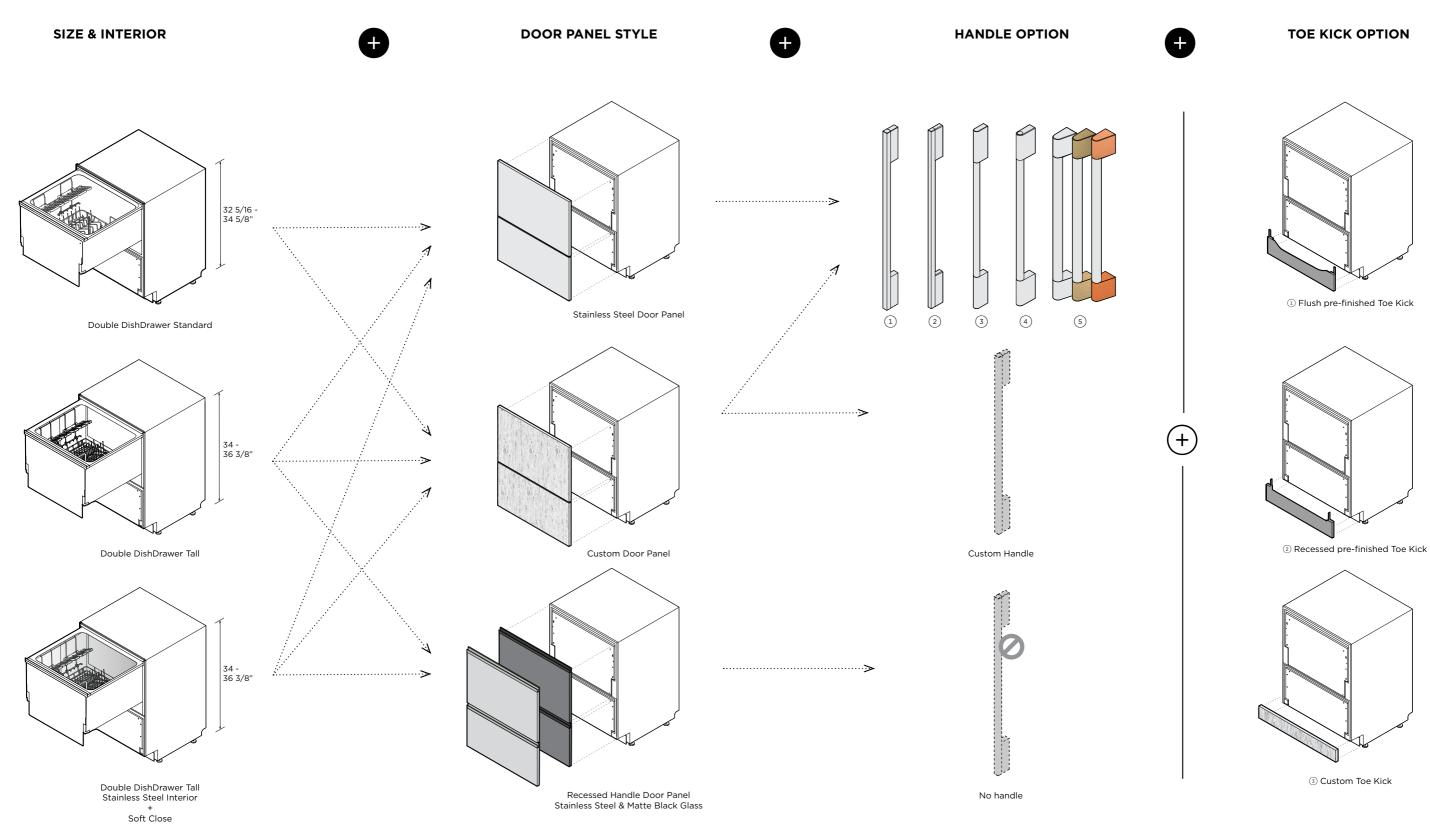
This comprehensive Planning Guide provides you with the framework and tools to achieve your desired design outcome with Fisher & Paykel appliances. In this guide, you will find a range of conceptual, detailed, and dimensional product information to bring your ideas to life and create spaces that truly reflect your vision.

CONTENTS

CONCEPT DESIGN	PAGE	DEVELOPED AND DETAILED DESIGN	PAGE	DEVELOPED AND DETAILED DESIGN	PAGE
		Data Sheets DD24DI9 N & DD24DHI9 N	5	Handle Kits	23
Design Choices	4	Stainless Steel Door Panels	6	Contemporary Square Handle	24
		Custom Door Panels	7	Contemporary Square Fine Handle	25
		Stainless Recessed Handle Door Panels	8	Contemporary Round	26
		Glass Recessed Handle Door Panels	9	Professional Round Flush Handle	27
		Toe Kick Information	10	Classic Round Handle	28
		Data Sheets DD24DTI9 N	11		
		Stainless Steel Door Panels	12		
		Custom Door Panels	13		
		Stainless Recessed Handle Door Panels	14		
		Glass Recessed Handle Door Panels	15		
		Toe Kick Information	16		
		Data Sheets DD24DTX6I1 & DD24DTX6IH1	17		
		Stainless Steel Door Panels	18		
		Custom Door Panels	19		
		Stainless Recessed Handle Door Panels	20		
		Glass Recessed Handle Door Panels	21		
		Toe Kick Information	22		

The models shown in this Planning Guide may not be available in all markets and are subject to change at any time. Product specifications may vary from those shown. This Planning Guide should not be used as installation guidance for any product. Further information is required to safely and correctly install the products featured here. Specific installation guidance will be available on our website fisherpaykel.com

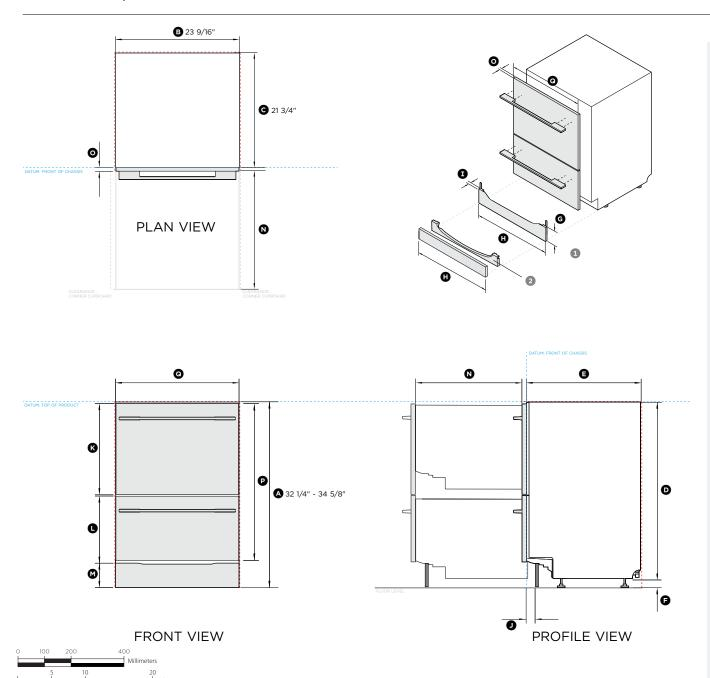
DESIGN CHOICES



SIZE & INTERIOR	MODELS		DOOR PANEL MODELS			HANDLE MODELS*				TOE KICK	
	Standard Height	Tall Height		Standard Height	Tall Height		Brushed Aluminium	Stainless Steel	Brass and Dark Dark Copper	Standard Height	Toe kicks supplied with product
Double DishDrawer Standard	DD24DI9 N, DD24DHI9 N*		Stainless Steel Door Panels	ADDD24DPX	ADDD24DTPX	Contemporary Square Handle*	AHD3OBDD60S			DD24DI9, DD24DHI9	③ Flush Pre-finished Toe Kick*
Double DishDrawer Tall		DD24DTI9 N	Recessed Handle Stainless Steel Door Panels	*	ADDD24DTNX	② Contemporary Square Fine Handle*	AHD5OBDD60SX				3 Custom Panel Bracket**
Double DishDrawer Tall with Stainless Steel Interior	+ Soft Close	DD24DTX6I1, DD24DTX6HI1*	Recessed Handle Matte Black Glass Door Par	nels*	ADDD24DTZB	3 Contemporary Round Handle*	AHSOBDD60S			Tall Height	Toe kicks supplied with product
						Classic Handle*		AHCLDDDW24	(DD24DTI9	③ Flush Pre-finished Toe Kick*
*Water softener models in selected markets only			*Coming soon and in some markets available	as pre-finished models		③ Professional Flush*		AHP3DWDDSX			3 Custom Toe Kick Bracket
						Professional Flush Handle Brass*			AHP3DDDW24BA	Tall Height	Toe kicks supplied with product
						Professional Flush Handle Dark Copp	er*		AHP3DDDW24DC	DD24DTX6II, DD24DTX6HII	3 Recessed Pre-finished Toe (can be used to attach the custom toe kick)
						*Two Handle kits required for Double Di	shdrawers				
						Handles can be applied to double DishD	rawer models with Custor	n Door Panels or Sta	inless Steel Door Panels	*For a 13/16" - 1 7/16" recess fro	om front of door bracket to front of toe kick panel*
						(Handles are not required for the Reces	sed Door Panels)			**For a 1 9/16" - 3 15/16" recess	from front of door bracket to front of toe kick panel*
Note: Custom door panels, toekick and handles	to be manufactured / fitted by cabinetm	aker.				Not all handles may be available in all n	narkets.			_	

DATA SHEETS
DD24DI9 N & DD24DHI9 N

90003206A



DD24DI9 N & DD24DHI9 N

Shown with Stainless Steel Panels, ADDD24DPX Shown with Contemporary Square Fine Handle, AHD5OBDD60SX

Product includes the following Toe Kicks:

- Flush Pre-Finished Toe Kick
- 2 Custom Toe Kick bracket

NOTE: Refer to page 4 - Design Choices for all door panel and handle options

Product Dimensions	inch	mm
Overall height of product*	32 1/4 - 34 5/8	820 - 880
Overall width of product	23 9/16	599
© Overall depth of product (without handle and door panel)	21 3/4	553
Height of chassis	31 15/16	811
© Depth of chassis	21 3/4	553
F Height of feet*	3/8 - 2 3/4	10 - 70
Slush pre-finished toe kick panel height (customisable) 2	5	127
Toe kick panel width	23 7/15	596
Flush pre-finished toe kick panel depth	5/8	16
Flush pre-finished toe kick recess depth Custom toe kick bracket recess depth ***	13/16 - 3 1/8 1 9/16 - 3 15/16	20 - 80 40 - 100
Height of upper door panel	15 11/16	398
© Height of lower door panel	12 1/4	311
M Height of toe kick space	2 1/4 - 4 5/8	58 - 118
Maximum extension of drawer	20 3/4	527
Depth of door panel	11/16	18
Height of door panels	28 1/4	717
Door panel width	23 7/16	595
*Depending on adjustment of levelling feet		

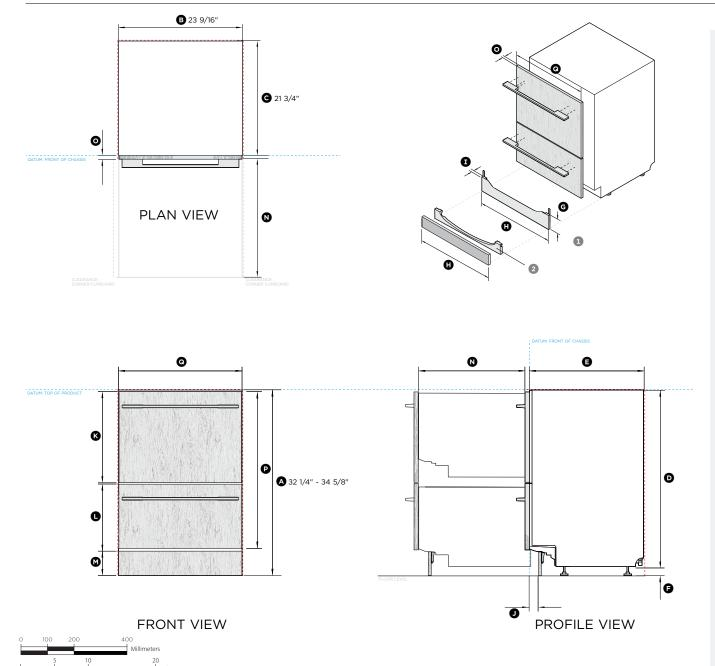
^{**}Excluding custom toe kick panel

Minimum Clearances	inch	mm
Minimum inside height of cavity*	32 9/32	820
Minimum inside width of cavity	23 5/8	600
Minimum overall depth of cavity**	22 1/16	560
Minimum clearance to corner cupboard	1/2	13
Minimum clearance to adjacent cupboard door	1/16	2

^{*}Depending on adjustment of levelling feet

INDICATES PRODUCT DATUM -INDICATES CABINETRY CLEARANCES

^{**}Including 3/4" (19mm) door panels on adjacent cabinetry



DD24DI9 N & DD24DHI9 N

Shown with Custom Door Panels

Shown with Contemporary Square Fine Handle, AHD5OBDD60SX

Product includes the following Toe Kicks:

- Flush Pre-Finished Toe Kick
- 2 Custom Toe Kick bracket

NOTE: Refer to page 4 - Design Choices for all door panel and handle options

Product Dimensions	inch	mm
Overall height of product*	32 1/4 - 34 5/8	820 - 880
Overall width of product	23 9/16	599
© Overall depth of product (without handle and door panel)	21 3/4	553
Height of chassis	31 15/16	811
© Depth of chassis	21 3/4	553
© Height of feet*	3/8 - 2 3/4	10 - 70
Flush pre-finished toe kick panel height (customisable) 2	5	127
Toe kick panel width	23 7/15	596
Flush pre-finished toe kick panel depth	5/8	16
 Flush pre-finished toe kick recess depth 1 Custom toe kick bracket recess depth 2** 	13/16 - 3 1/8 1 9/16 - 3 15/16	20 - 80 40 - 100
Height of upper door panel	15 11/16	398
© Height of lower door panel	12 1/4	311
Height of toe kick space	2 1/4 - 4 5/8	58 - 118
Maximum extension of drawer	20 3/4	527
Depth of door panel	11/16	18
Height of door panels	28 1/4	717
Door panel width	23 7/16	595
*Depending on adjustment of levelling feet		

^{**}Excluding custom toe kick panel

Minimum Clearances	inch	mm
Minimum inside height of cavity*	32 9/32	820
Minimum inside width of cavity	23 5/8	600
Minimum overall depth of cavity**	22 1/16	560
Minimum clearance to corner cupboard	1/2	13
Minimum clearance to adjacent cupboard door	1/16	2

^{*}Depending on adjustment of levelling feet

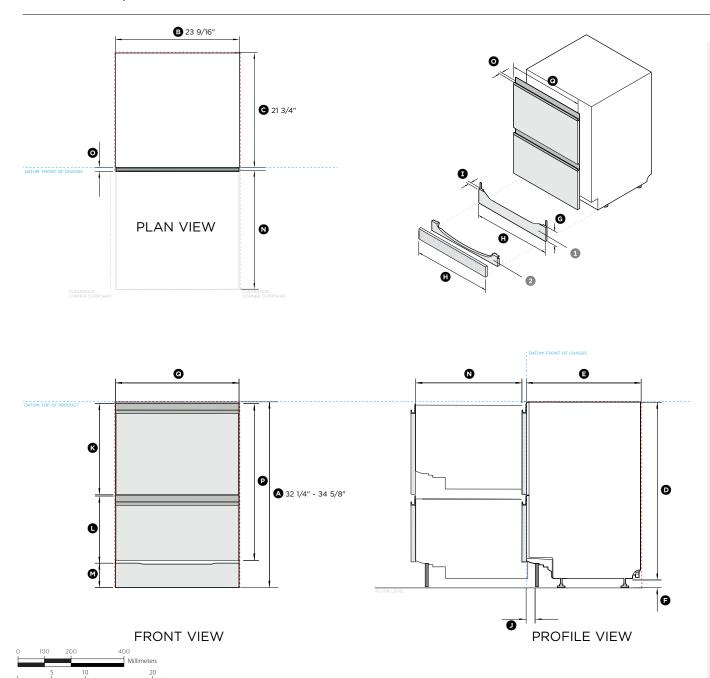
NOTE: Custom door panel and toe kicks to be manufactured/fitted by cabinetmaker.

INDICATES PRODUCT DATUM -INDICATES CABINETRY CLEARANCES

IMPORTANT NOTE: Throughout this guide, dimensions may vary by ± 2 mm (1/16"). Please read the installation manual for detailed information on installing the product. For full installation instructions & specifications visit fisherpaykel.com

FISHER & PAYKEL

^{**}Including 3/4" (19mm) door panels on adjacent cabinetry



DD24DI9 N & DD24DHI9 N

Shown with Recessed Handle Stainless Steel Panels, ADDD24DNX

Product includes the following Toe Kicks:

- Flush Pre-Finished Toe Kick
- Custom Toe Kick bracket

NOTE: Refer to page 4 - Design Choices for all door panel and handle options

Product Dimensions	inch	mm
Overall height of product*	32 1/4 - 34 5/8	820 - 880
Overall width of product	23 9/16	599
© Overall depth of product (without door panel)	21 3/4	553
Height of chassis	31 15/16	811
© Depth of chassis***	21 3/4	553
E Height of feet*	3/8 - 2 3/4	10 - 70
Slush pre-finished toe kick panel height (customisable) 2	5	127
Toe kick panel width	23 7/15	596
Flush pre-finished toe kick panel depth	5/8	16
① Flush pre-finished toe kick recess depth ⑤ Custom toe kick bracket recess depth ⑥**	13/16 - 3 1/8 1 9/16 - 3 15/16	20 - 80 40 - 100
Height of upper door panel	15 11/16	398
© Height of lower door panel	12 3/16	309
M Height of toe kick space	2 1/4 - 4 5/8	58 - 118
Maximum extension of drawer	20 3/4	527
Depth of door panel	13/16	20
Height of door panels	28 1/4	717
Door panel width	23 7/16	595
*Depending on adjustment of levelling feet		

^{***}Max. 9/16" bench overhang recommended

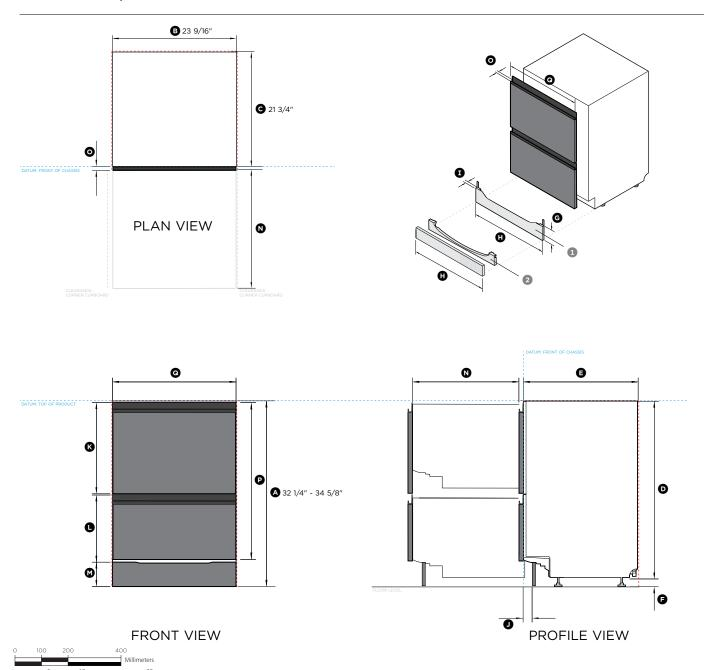
Minimum Clearances	inch	mm
Minimum inside height of cavity*	32 9/32	820
Minimum inside width of cavity	23 5/8	600
Minimum overall depth of cavity**	22 1/16	560
Minimum clearance to corner cupboard	1/2	13
Minimum clearance to adjacent cupboard door	1/16	2

^{*}Depending on adjustment of levelling feet

INDICATES PRODUCT DATUM -INDICATES CABINETRY CLEARANCES

^{**}Excluding custom toe kick panel

^{**}Including 3/4" (19mm) door panels on adjacent cabinetry



DD24DI9 N & DD24DHI9 N

Shown with Recessed Handle Matte Black Glass Panels, ADDD24DZB

Product includes the following Toe Kicks:

- Flush Pre-Finished Toe Kick
- Custom Toe Kick bracket

NOTE: Refer to page 4 - Design Choices for all door panel and handle options

Product Dimensions	inch	mm
Overall height of product*	32 1/4 - 34 5/8	820 - 880
Overall width of product	23 9/16	599
© Overall depth of product (without door panel)	21 3/4	553
Height of chassis	31 15/16	811
© Depth of chassis***	21 3/4	553
© Height of feet*	3/8 - 2 3/4	10 - 70
Flush pre-finished toe kick panel height (customisable) 2	5	127
® Toe kick panel width	23 7/15	596
Flush pre-finished toe kick panel depth	5/8	16
 Flush pre-finished toe kick recess depth (1) Custom toe kick bracket recess depth (2)** 	13/16 - 3 1/8 1 9/16 - 3 15/16	20 - 80 40 - 100
Height of upper door panel	15 11/16	398
© Height of lower door panel	12 3/16	309
Height of toe kick space	2 1/4 - 4 5/8	58 - 118
Maximum extension of drawer	20 3/4	527
Depth of door panel	13/16	20
Height of door panels	28 1/4	717
Door panel width	23 7/16	595
*Depending on adjustment of levelling feet		

^{*}Depending on adjustment of levelling feet

^{***}Max. 9/16" bench overhang recommended

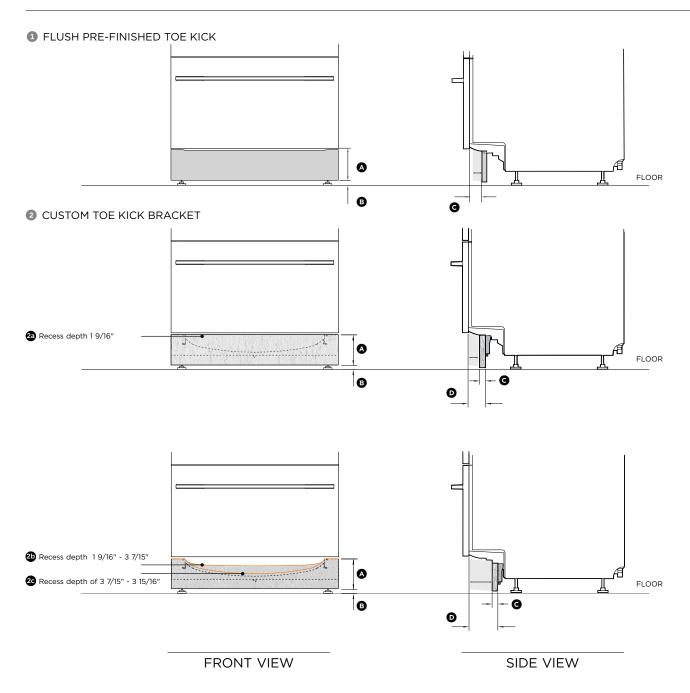
Minimum Clearances	inch	mm
Minimum inside height of cavity*	32 9/32	820
Minimum inside width of cavity	23 5/8	600
Minimum overall depth of cavity**	22 1/16	560
Minimum clearance to corner cupboard	1/2	13
Minimum clearance to adjacent cupboard door	1/16	2

^{*}Depending on adjustment of levelling feet

INDICATES PRODUCT DATUM ------INDICATES CABINETRY CLEARANCES

^{**}Excluding custom toe kick panel

^{**}Including 3/4" (19mm) door panels on adjacent cabinetry



DD24DI9 N & DD24DHI9 N

Shown with Stainless Steel Door Panels ADDD24DPX

0	Flush Pre-Finished Toe Kick Depth Consideration	inch	mm
A	Toe kick panel height*	2 1/4 - 4 5/8	58 - 118
B	Minimum clearance between toe kick panel and floor	1/2	12
©	Depth of toe kick recess	13/16 - 3 1/8	20 - 80

2	Custom toe kick panel (recess depth 15 3/4")	inch	mm
A	Toe kick panel height	2 1/4 - 4 5/8	58 - 118
B	Minimum clearance between toe kick panel and floor	1/2	12
©	Minimum toe kick panel depth (thickness)**	3/8	9
0	Depth of toe kick recess***	1 9/16	40

6	Custom toe kick panel (recess depth 1 9/16" - 3 7/15")	inch	mm
A	Toe kick panel height*	2 1/4 - 4 5/8	58 - 118
B	Minimum clearance between toe kick panel and floor	1/2	12
©	Minimum toe kick panel depth (thickness)**	3/8	9
(D)	Depth of toe kick recess***	1 9/16 - 3 7/15	40 - 88

2	Custom toe kick panel (recess depth 3 7/15" - 3 15/16")	inch	mm
A	Toe kick panel height*	2 1/4 - 4 5/8	58 - 118
B	Minimum clearance between toe kick panel and floor	1/2	12
©	Minimum toe kick panel depth (thickness)**	3/8	9
(D)	Depth of toe kick recess***	3 7/15 - 3 15/16	88 - 100

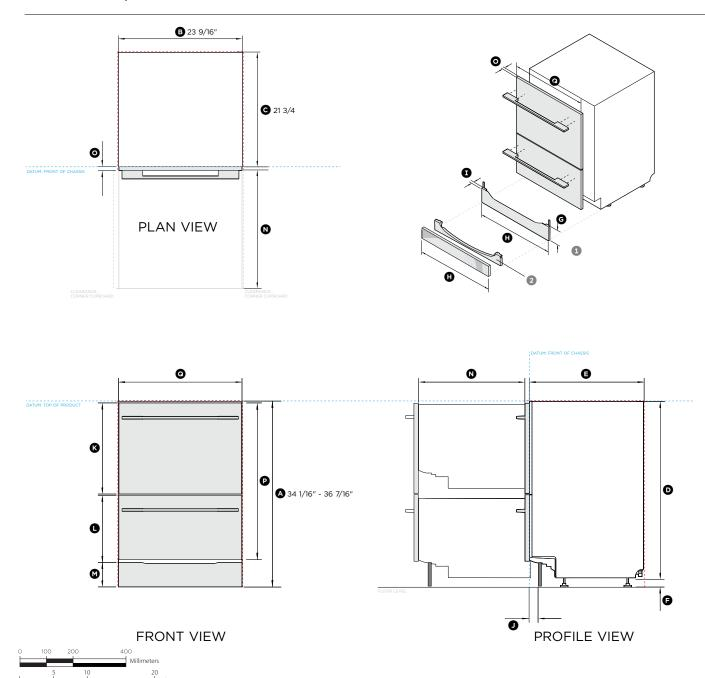
^{*}Toe kick panel should be adjusted accordingly

NOTE: For full installation and clearance details please refer to the installation guide.

^{**}If using supplied toe kick mounting screws. Panel can be fixed via screwing or gluing to the supplied mounting bracket

^{***}Excluding custom panel and handle

DATA SHEETS DD24DTI9 N



DD24DTI9 N

Shown with Stainless Steel Door Panels, ADDD24DTPX

Shown with Contemporary Square Fine Handle, AHD5OBDD60SX

Product includes the following Toe Kicks:

- Flush Pre-Finished Toe Kick
- Custom Toe Kick bracket

NOTE: Refer to page 4 - Design Choices for all door panel and handle options

Product Dimensions	inch	mm
Overall height of product*	34 1/16 - 36 7/16	865 - 925
Overall width of product	23 9/16	599
© Overall depth of product(without handle and door panel)	21 3/4	553
Height of chassis	33 11/16	855
© Depth of chassis	21 3/4	553
© Height of feet*	3/8 - 2 3/4	10 - 70
© Flush pre-finished toe kick height ① Custom toe kick bracket height ②	1 3/4 - 4 13/16 1 3/4 - 4 13/16	45 - 123 45 - 123
Toe kick panel width	23 7/15	596
Flush pre-finished toe kick panel depth	5/8	16
 Flush pre-finished toe kick recess depth (1) Custom toe kick bracket recess depth (2)** 	13/16 - 3 1/8 1 9/16 - 3 15/16	20 - 80 40 - 100
Height of upper door panel	17 13/32	442
Height of lower door panel	12 1/4	311
M Height of toe kick space	2 1/4 - 4 5/8	58 - 118
Maximum extension of drawer**	20 3/4	527
Depth of door panel	11/16	18
Height of door panels	29 31/32	761
Door panel width	23 7/16	595
*Depending on adjustment of levelling feet		

^{**}Excluding custom toe kick

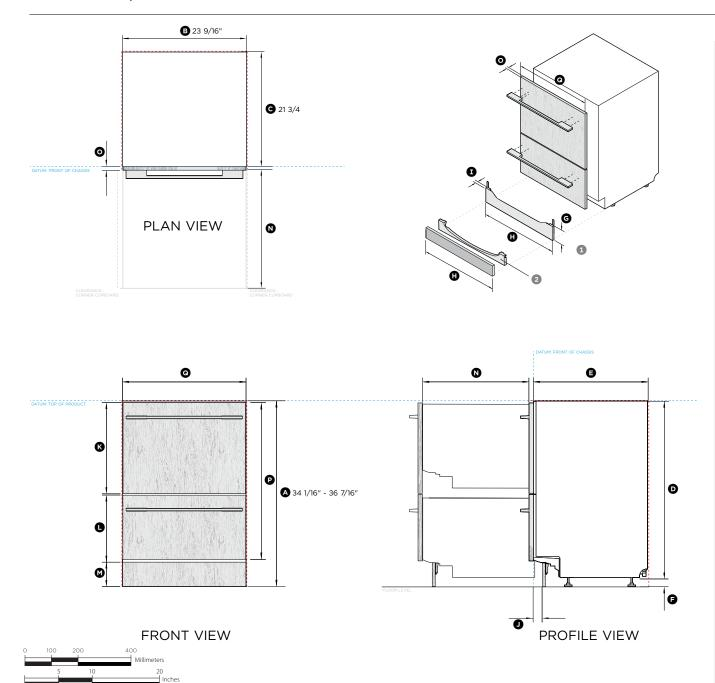
Minimum Clearances	inch	mm
Minimum inside height of cavity*	34 1/16	865
Minimum inside width of cavity	23 5/8	600
Minimum overall depth of cavity**	22 3/4	578
Minimum clearance to corner cupboard	1/2	13
Minimum clearance to adjacent cupboard door	1/16	2

^{*}Depending on adjustment of levelling feet

INDICATES PRODUCT DATUM -

INDICATES CABINETRY CLEARANCES

^{**}Including 3/4" (19mm) door panels on adjacent cabinetry



DD24DTI9 N

Shown with Custom Door Panels

Shown with Contemporary Square Fine Handle, AHD5OBDD60SX

Product includes the following Toe Kicks:

- Flush Pre-Finished Toe Kick
- 2 Custom Toe Kick bracket

NOTE: Refer to page 4 - Design Choices for all door panel and handle options

Product Dimensions	inch	mm
Overall height of product*	34 1/16 - 36 7/16	865 - 925
Overall width of product	23 9/16	599
© Overall depth of product(without handle and door panel)	21 3/4	553
Height of chassis	33 11/16	855
© Depth of chassis	21 3/4	553
F Height of feet*	3/8 - 2 3/4	10 - 70
© Flush pre-finished toe kick height ① Custom toe kick bracket height ②	1 3/4 - 4 13/16 1 3/4 - 4 13/16	45 - 123 45 - 123
Toe kick panel width	23 7/15	596
Flush pre-finished toe kick panel depth	5/8	16
 Flush pre-finished toe kick recess depth ① Custom toe kick bracket recess depth ②** 	13/16 - 3 1/8 1 9/16 - 3 15/16	20 - 80 40 - 100
Height of upper door panel	17 13/32	442
U Height of lower door panel	12 1/4	311
M Height of toe kick space	2 1/4 - 4 5/8	58 - 118
Maximum extension of drawer**	20 3/4	527
Depth of door panel	11/16	18
P Height of door panels	29 31/32	761
Door panel width	23 7/16	595

^{**}Excluding custom toe kick

Minimum Clearances	inch	mm
Minimum inside height of cavity*	34 1/16	865
Minimum inside width of cavity	23 5/8	600
Minimum overall depth of cavity**	22 3/4	578
Minimum clearance to corner cupboard	1/2	13
Minimum clearance to adjacent cupboard door	1/16	2

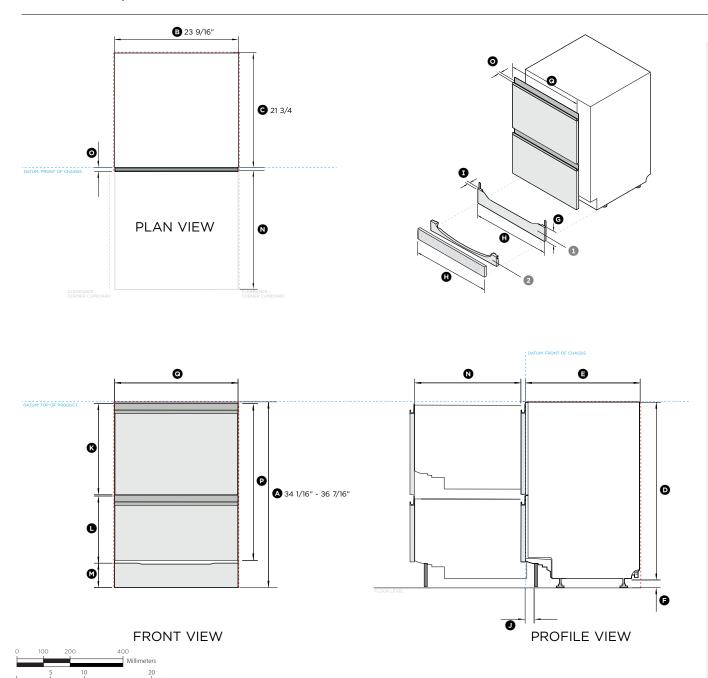
*Depending on adjustment of levelling feet

**Including 3/4" (19mm) door panels on adjacent cabinetry

NOTE: Custom door panel and toe kicks to be manufactured/fitted by cabinetmaker.

INDICATES PRODUCT DATUM -

INDICATES CABINETRY CLEARANCES



DD24DTI9 N

Shown with Recessed Handle Stainless Steel Panels, ADDD24DTNX

Product includes the following Toe Kicks:

- Flush Pre-Finished Toe Kick
- 2 Custom Toe Kick bracket

NOTE: Refer to page 4 - Design Choices for all door panel and handle options

Product Dimensions	inch	mm
Overall height of product*	34 1/16 - 36 7/16	865 - 925
Overall width of product	23 9/16	599
© Overall depth of product (without door panel)	21 3/4	553
Height of chassis	33 11/16	855
© Depth of chassis***	21 3/4	553
F Height of feet*	3/8 - 2 3/4	10 - 70
© Flush pre-finished toe kick panel height Custom toe kick bracket height	1 3/4 - 4 13/16	127 45 - 123
Toe kick panel width	23 7/15	596
Flush pre-finished toe kick panel depth	5/8	16
 Flush pre-finished toe kick recess depth (1) Custom toe kick bracket recess depth (2)** 	13/16 - 3 1/8 1 9/16 - 3 15/16	20 - 80 40 - 100
Height of upper door panel	17 13/32	442
© Height of lower door panel	12 1/4	311
M Height of toe kick space	2 1/4 - 4 5/8	58 - 118
Maximum extension of drawer**	20 3/4	527
Depth of door panel	13/16	20
Height of door panels	29 31/32	761
Door panel width	23 7/16	595
*Depending on adjustment of levelling feet		

^{*}Depending on adjustment of levelling feet

^{***}Max. 9/16" (15mm) bench overhang recommended

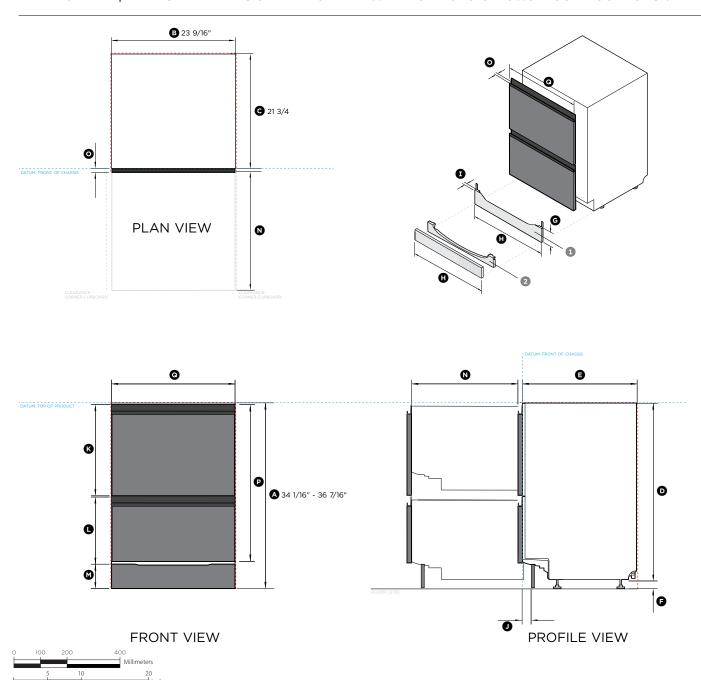
Minimum Clearances	inch	mm
Minimum inside height of cavity*	34 1/16	865
Minimum inside width of cavity	23 5/8	600
Minimum overall depth of cavity**	22 3/4	578
Minimum clearance to corner cupboard	1/2	13
Minimum clearance to adjacent cupboard door	1/16	2

^{*}Depending on adjustment of levelling feet

INDICATES PRODUCT DATUM ------INDICATES CABINETRY CLEARANCES

^{**}Excluding custom toe kick

^{**}Including 3/4" (19mm) door panels on adjacent cabinetry



DD24DTI9

Shown with Recessed Handle Matte Black Glass Panels, ADDD24DTZB

Product includes the following Toe Kicks:

- Flush Pre-Finished Toe Kick
- 2 Custom Toe Kick bracket

NOTE: Refer to page 4 - Design Choices for all door panel and handle options

Product Dimensions	inch	mm
Overall height of product*	34 1/16 - 36 7/16	865 - 925
Overall width of product	23 9/16	599
© Overall depth of product (without door panel)	21 3/4	553
Height of chassis	33 11/16	855
© Depth of chassis***	21 3/4	553
F Height of feet*	3/8 - 2 3/4	10 - 70
© Flush pre-finished toe kick panel height ① Custom toe kick bracket height ②	5 1 3/4 - 4 13/16	127 45 - 123
Toe kick panel width	23 7/15	596
Flush pre-finished toe kick panel depth	5/8	16
 Flush pre-finished toe kick recess depth ① Custom toe kick bracket recess depth ②** 	13/16 - 3 1/8 1 9/16 - 3 15/16	20 - 80 40 - 100
Height of upper door panel	17 13/32	442
© Height of lower door panel	12 1/4	311
M Height of toe kick space	2 1/4 - 4 5/8	58 - 118
Maximum extension of drawer**	20 3/4	527
Depth of door panel	13/16	20
Height of door panels	29 31/32	761
Door panel width	23 7/16	595

^{***}Max. 9/16" (15mm) bench overhang recommended

Minimum Clearances	inch	mm
Minimum inside height of cavity*	34 1/16	865
Minimum inside width of cavity	23 5/8	600
Minimum overall depth of cavity**	22 3/4	578
Minimum clearance to corner cupboard	1/2	13
Minimum clearance to adjacent cupboard door	1/16	2

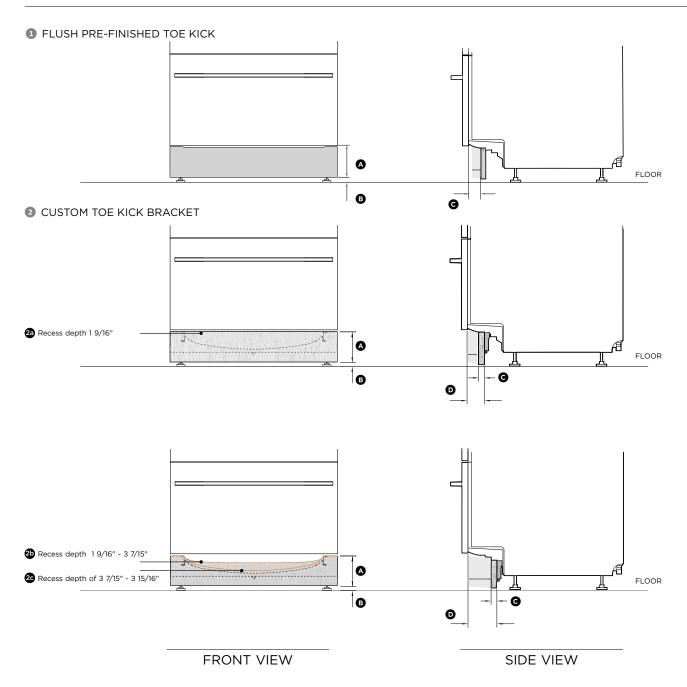
^{*}Depending on adjustment of levelling feet **Including 3/4" (19mm) door panels on adjacent cabinetry

INDICATES PRODUCT DATUM -INDICATES CABINETRY CLEARANCES

IMPORTANT NOTE: Throughout this guide, dimensions may vary by ± 2 mm (1/16"). Please read the installation manual for detailed information on installing the product. For full installation instructions & specifications visit fisherpaykel.com

FISHER & PAYKEL

^{**}Excluding custom toe kick



DD24DTI9 N

Shown with Stainless Steel Door Panels ADDD24DPX

1	Flush Pre-Finished Toe Kick Depth Consideration	inch	mm
A	Toe kick panel height*	2 1/4 - 4 5/8	58 - 118
B	Minimum clearance between toe kick panel and floor	1/2	12
©	Depth of toe kick recess	13/16 - 3 1/8	20 - 80

2	Custom toe kick panel (recess depth 15 3/4")	inch	mm
A	Toe kick panel height	2 1/4 - 4 5/8	58 - 118
B	Minimum clearance between toe kick panel and floor	1/2	12
©	Minimum toe kick panel depth (thickness)**	3/8	9
D	Depth of toe kick recess***	1 9/16	40

4	Custom toe kick panel (recess depth 1 9/16" - 3 7/15")	inch	mm
A	Toe kick panel height*	2 1/4 - 4 5/8	58 - 118
B	Minimum clearance between toe kick panel and floor	1/2	12
©	Minimum toe kick panel depth (thickness)**	3/8	9
0	Depth of toe kick recess***	1 9/16 - 3 7/15	40 - 88

20	Custom toe kick panel (recess depth 3 7/15" - 3 15/16")	inch	mm
A	Toe kick panel height*	2 1/4 - 4 5/8	58 - 118
B	Minimum clearance between toe kick panel and floor	1/2	12
©	Minimum toe kick panel depth (thickness)**	3/8	9
D	Depth of toe kick recess***	3 7/15 - 3 15/16	88 - 100

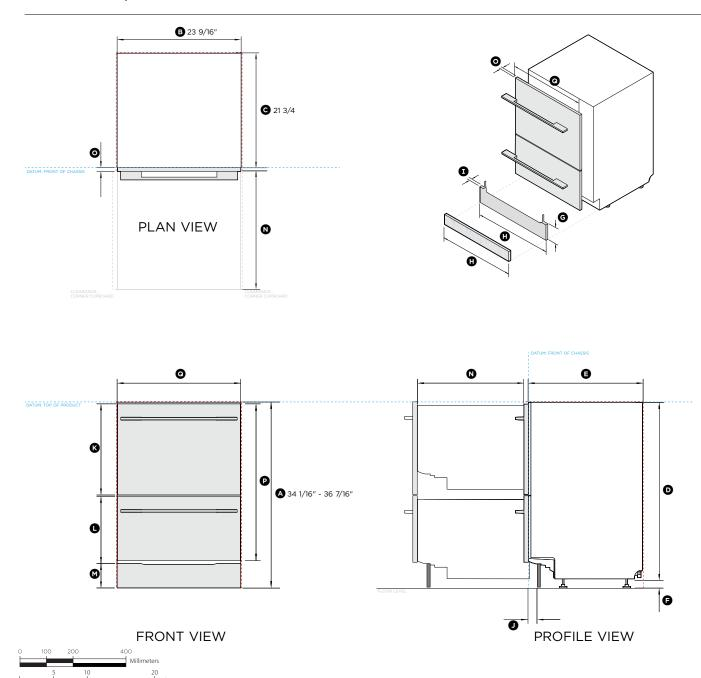
^{*}Toe kick panel should be adjusted accordingly

NOTE: For full installation and clearance details please refer to the installation guide.

^{**}If using supplied toe kick mounting screws. Panel can be fixed via screwing or gluing to the supplied mounting bracket

^{***}Excluding custom panel and handle

DATA SHEETS
DD24DTX6I1 & DD24DTX6IH1



DD24DTX6I1 & DD24DTX6HI1

Shown with Stainless Steel Door Panels, ADDD24DTPX

Shown with Contemporary Square Fine Handle, AHD5OBDD60SX

Product includes the following Toe Kicks:

Recessed Pre-Finished Toe Kick (also used as a custom toe kick bracket)

NOTE: Refer to page 4 - Design Choices for all door panel and handle options

Product Dimensions	inch	mm
Overall height of product*	34 1/16 - 36 7/16	865 - 925
Overall width of product	23 9/16	599
© Overall depth of product(without handle and door panel)	21 3/4	553
Height of chassis	33 11/16	855
© Depth of chassis	21 3/4	553
F Height of feet*	3/8 - 2 3/4	10 - 70
Recessed pre-finished toe kick height	1 3/4 - 4 13/16	45 - 123
Toe kick panel width	23 7/15	596
Recessed pre-finished toe kick panel depth	5/8	16
Recessed pre-finished toe kick depth**	1 9/16 - 3 15/16	40 - 100
Height of upper door panel	17 13/32	442
Height of lower door panel	12 1/4	31
M Height of toe kick space	2 1/4 - 4 5/8	58 - 118
Maximum extension of drawer**	20 3/4	527
Depth of door panel	11/16	18
Height of door panels	29 31/32	76
Door panel width	23 7/16	595
*Depending on adjustment of levelling feet		

**Excluding custom toe kick panel

Minimum Clearances	inch	mm
Minimum inside height of cavity*	34 1/16	865
Minimum inside width of cavity	23 5/8	600
Minimum overall depth of cavity**	22 3/4	578
Minimum clearance to corner cupboard	1/2	13
Minimum clearance to adjacent cupboard door	1/16	2

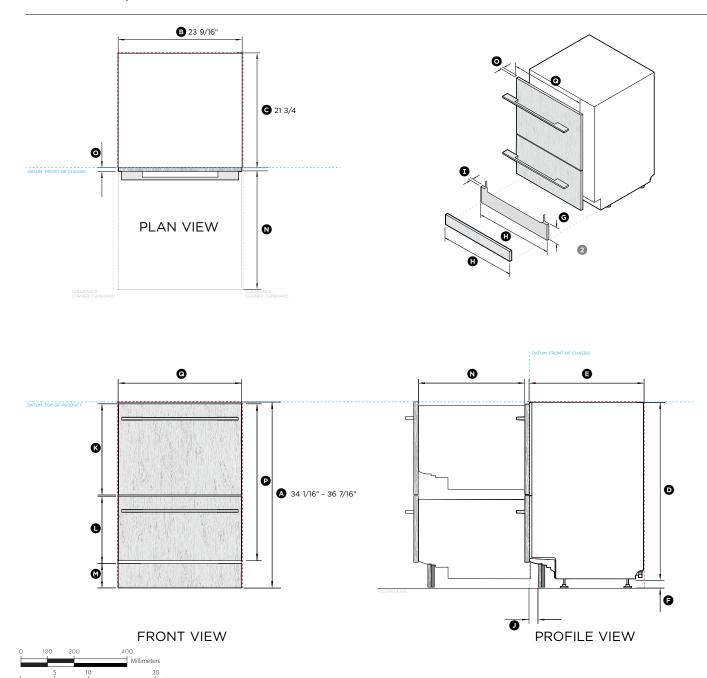
*Depending on adjustment of levelling feet

INDICATES PRODUCT DATUM -INDICATES CABINETRY CLEARANCES

IMPORTANT NOTE: Throughout this guide, dimensions may vary by ± 2 mm (1/16"). Please read the installation manual for detailed information on installing the product. For full installation instructions & specifications visit fisherpaykel.com

FISHER & PAYKEL

^{**}Including 3/4" (19mm) door panels on adjacent cabinetry



DD24DTX6I1 & DD24DTX6HI1

Shown with Custom Door Panels

Shown with Contemporary Square Fine Handle, AHD5OBDD60SX

Product includes the following Toe Kicks:

Recessed Pre-Finished Toe Kick (also used as a custom toe kick bracket)

NOTE: Refer to page 4 - Design Choices for all door panel and handle options

Product Dimensions	inch	mm
Overall height of product*	34 1/16 - 36 7/16	865 - 925
Overall width of product	23 9/16	599
© Overall depth of product(without handle and door panel)	21 3/4	553
Height of chassis	33 11/16	855
© Depth of chassis	21 3/4	553
F Height of feet*	3/8 - 2 3/4	10 - 70
Recessed pre-finished toe kick height	1 3/4 - 4 13/16	45 - 123
Toe kick panel width	23 7/15	596
① Recessed pre-finished toe kick panel depth	5/8	16
Recessed pre-finished toe kick depth**	1 9/16 - 3 15/16	40 - 100
Height of upper door panel	17 13/32	442
© Height of lower door panel	12 1/4	311
→ Height of toe kick space	2 1/4 - 4 5/8	58 - 118
Maximum extension of drawer**	20 3/4	527
Depth of door panel	11/16	18
Height of door panels	29 31/32	761
Door panel width	23 7/16	595
*Depending on adjustment of levelling feet		

Depending on adjustment of levelling feet

**Excluding custom toe kick panel

Minimum Clearances	inch	mm
Minimum inside height of cavity*	34 1/16	865
Minimum inside width of cavity	23 5/8	600
Minimum overall depth of cavity**	22 3/4	578
Minimum clearance to corner cupboard	1/2	13
Minimum clearance to adjacent cupboard door	1/16	2

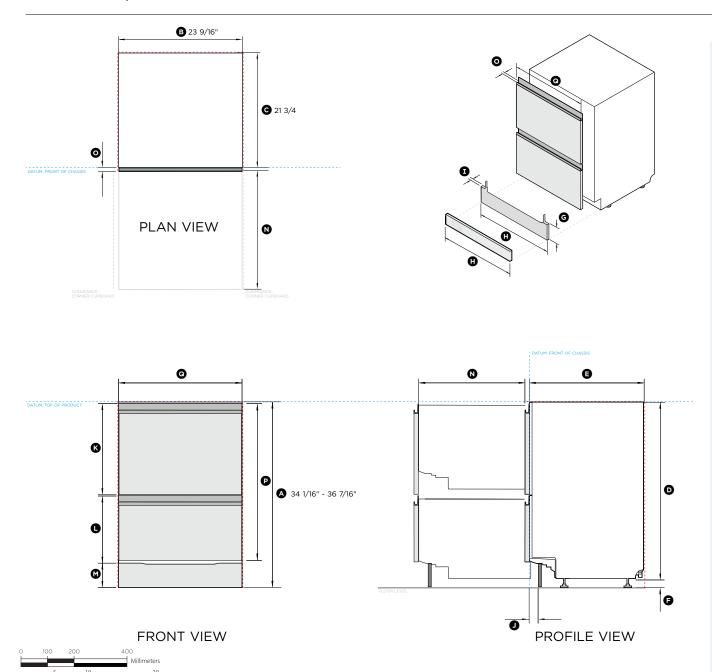
*Depending on adjustment of levelling feet

INDICATES PRODUCT DATUM ------INDICATES CABINETRY CLEARANCES

IMPORTANT NOTE: Throughout this guide, dimensions may vary by $\pm 2mm$ (1/16"). Please read the installation manual for detailed information on installing the product. For full installation instructions & specifications visit fisherpaykel.com

FISHER & PAYKEL

^{**}Including 3/4" (19mm) door panels on adjacent cabinetry



DD24DTX6I1 & DD24DTX6HI1

Shown with Recessed Handle Stainless Steel Panels, ADDD24DTNX

Product includes the following Toe Kicks:

Recessed Pre-Finished Toe Kick (also used as a custom toe kick bracket)

NOTE: Refer to page 4 - Design Choices for all door panel and handle options

Product Dimensions	inch	mm
Overall height of product*	34 1/16 - 36 7/16	865 - 925
Overall width of product	23 9/16	599
© Overall depth of product (without door panel)	21 3/4	553
Height of chassis	33 11/16	855
© Depth of chassis***	21 3/4	553
F Height of feet*	3/8 - 2 3/4	10 - 70
Recessed pre-finished toe kick height	1 3/4 - 4 13/16	45 - 123
Toe kick panel width	23 7/15	596
Recessed pre-finished toe kick panel depth	5/8	16
Recessed pre-finished toe kick depth**	1 9/16 - 3 15/16	40 - 100
Height of upper door panel	17 13/32	442
© Height of lower door panel	12 1/4	311
M Height of toe kick space	2 1/4 - 4 5/8	58 - 118
Maximum extension of drawer**	20 3/4	527
Depth of door panel	13/16	20
Height of door panels	29 31/32	761
Door panel width	23 7/16	595
*Depending on adjustment of levelling feet		

^{**}Excluding custom toe kick

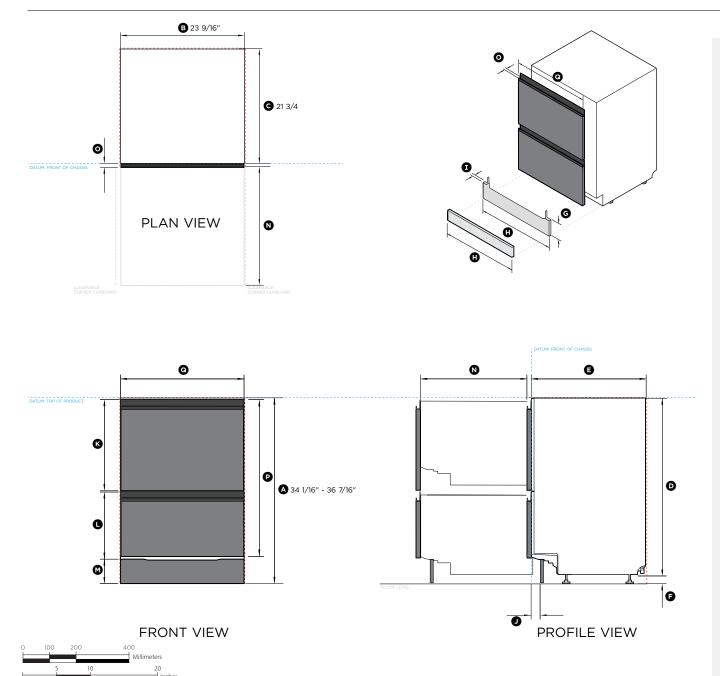
^{***}Max. 9/16" (15mm) bench overhang recommended

Minimum Clearances	inch	mm
Minimum inside height of cavity*	34 1/16	865
Minimum inside width of cavity	23 5/8	600
Minimum overall depth of cavity**	22 3/4	578
Minimum clearance to corner cupboard	1/2	13
Minimum clearance to adjacent cupboard door	1/16	2

^{*}Depending on adjustment of levelling feet

INDICATES PRODUCT DATUM ------INDICATES CABINETRY CLEARANCES

^{**}Including 3/4" (19mm) door panels on adjacent cabinetry



DD24DTX6I1 & DD24DTX6HI1

Shown with Recessed Handle Matte Black Glass Panels, ADDD24DTZB

Product includes the following Toe Kicks:

Recessed Pre-Finished Toe Kick (also used as a custom toe kick bracket)

NOTE: Refer to page 4 - Design Choices for all door panel and handle options

Product Dimensions	inch	mm
Overall height of product*	34 1/16 - 36 7/16	865 - 925
Overall width of product	23 9/16	599
© Overall depth of product (without door panel)	21 3/4	553
Height of chassis	33 11/16	855
© Depth of chassis***	21 3/4	553
F Height of feet*	3/8 - 2 3/4	10 - 70
Recessed pre-finished toe kick height	1 3/4 - 4 13/16	45 - 123
Toe kick panel width	23 7/15	596
Recessed pre-finished toe kick panel depth	5/8	16
Recessed pre-finished toe kick depth**	1 9/16 - 3 15/16	40 - 100
Height of upper door panel	17 13/32	442
Height of lower door panel	12 1/4	31
→ Height of toe kick space → Height of toe kick spac	2 1/4 - 4 5/8	58 - 118
Maximum extension of drawer**	20 3/4	527
Depth of door panel	13/16	20
Height of door panels	29 31/32	76
Door panel width	23 7/16	595
*Depending on adjustment of levelling feet		

^{***}Max. 9/16" (15mm) bench overhang recommended

Minimum Clearances	inch	mm
Minimum inside height of cavity*	34 1/16	865
Minimum inside width of cavity	23 5/8	600
Minimum overall depth of cavity**	22 3/4	578
Minimum clearance to corner cupboard	1/2	13
Minimum clearance to adjacent cupboard door	1/16	2

^{*}Depending on adjustment of levelling feet

INDICATES PRODUCT DATUM -INDICATES CABINETRY CLEARANCES

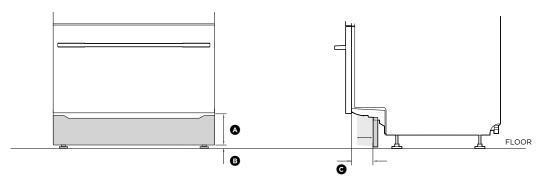
IMPORTANT NOTE: Throughout this guide, dimensions may vary by ± 2 mm (1/16"). Please read the installation manual for detailed information on installing the product. For full installation instructions & specifications visit fisherpaykel.com

FISHER & PAYKEL

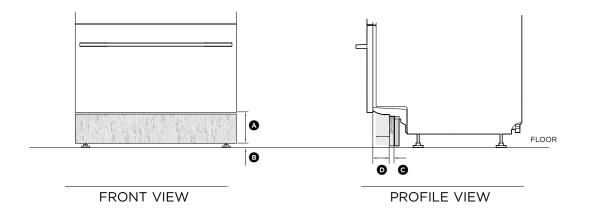
^{**}Excluding custom toe kick

^{**}Including 3/4" (19mm) door panels on adjacent cabinetry

RECESSED PRE-FINISHED TOE KICK



RECESSED PRE-FINISHED TOE KICK WITH CUSTOM TOE KICK PANEL



Model no:

DD24DTX6I1 & DD24DTX6HI1

Re	cessed Pre-Finished Toe Kick Depth	inch	mm
A	Toe kick panel height	1 3/4 - 4 13/16	45 - 123
В	Minimum clearance between toe kick panel and floor	1/2	12
0	Depth of toe kick recess*	1 9/16 - 3 15/16	40 - 100

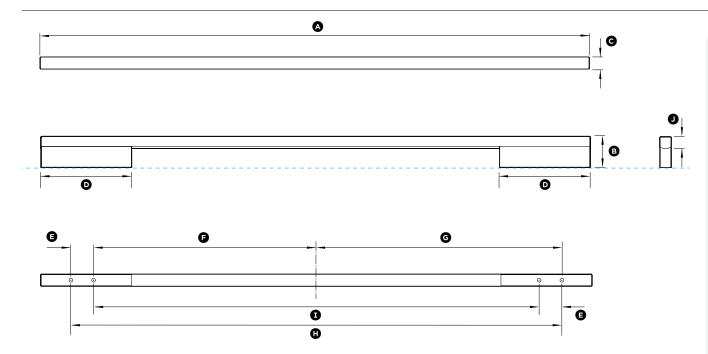
^{*}Back of door to front of toe kick

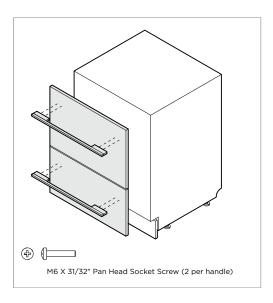
	essed Pre-Finished Toe Kick Depth h Custom Toe Kick Panel	inch	mm
A	Toe kick panel height	1 3/4 - 4 13/16	45 - 123
B	Minimum clearance between toe kick panel and floor	1/2	12
©	Minimum toe kick panel depth (thickness)	min 3/8	min 9
(D)	Depth of toe kick recess*	13/ 16 - 3 3/16	21 - 81

^{*}Back of door to front of custom toe kick, assuming a 3/4" (19mm) thick custom toe kick panel is used

NOTE: For full installation and clearance details please refer to the installation guide.

HANDLE KITS





Square Handle AHD3OBDD60S

For Models:

DD24DI9 N, DD24DHI9 N, DD24DTI9 N, DD24DTX6I1, DD24DTX6HI1

Compatible with door panel kits:

Square Handle for Door Panel Kits ADDD24DPX, ADDD24DTPX

Handle Dimensions	inch	mm
Overall length of handle	22 1/4	565
® Overall depth of handle	1 5/8	41
© Overall height of handle	5/8	16
Dength of off-stand	3 15/16	100
© Distance between attachment holes between each off-stand	1 1/4	32
© Distance from centerline to inner attachment holes	8 1/2	216
© Distance from centerline to outer attachment holes	9 25/32	248.5
Distance between inner attachment holes	17	432
① Distance between outer attachment holes	19 9/16	497
Thickness of handle rail	5/8	16

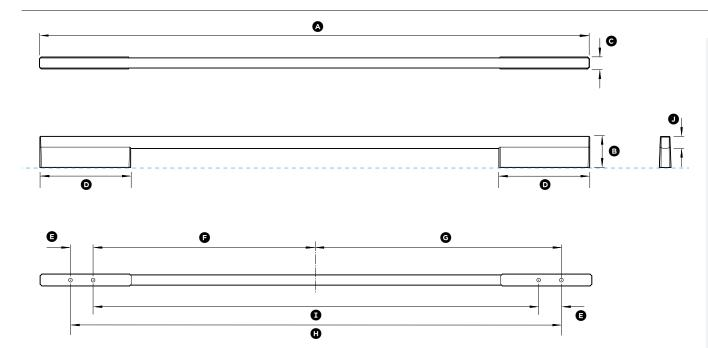
*DishDrawer Double - the dimensions are the same for both handles

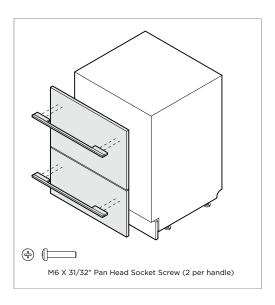
*Suits standard 3/4" (19mm) panel. Thicker panels may require counterboring or longer screws

Note:

Single DishDrawer requires one handle kit, double DishDrawer requires two handle kits

INDICATES PRODUCT DATUM --





Square Fine Handle AHD5OBDD60SX

For Models

DD24DI9 N, DD24DHI9 N, DD24DTI9 N, DD24DTX6II, DD24DTX6HI1

Compatible with door panel kits:

Square Fine Handle for Door Panel Kits ADDD24DPX, ADDD24DTPX

Handle Dimensions	inch	mm
Overall length of handle	22 1/4	565
Overall depth of handle	1 5/8	41
© Overall height of handle	19/32	15
Length of off-stand	3 15/16	100
© Distance between attachment holes between each off-stand	1 1/4	32
© Distance from centerline to inner attachment holes	8 1/2	216
Distance from centerline to outer attachment holes	9 25/32	248.5
Distance between inner attachment holes	17	432
① Distance between outer attachment holes	19 9/16	497
Thickness of handle rail	5/8	16

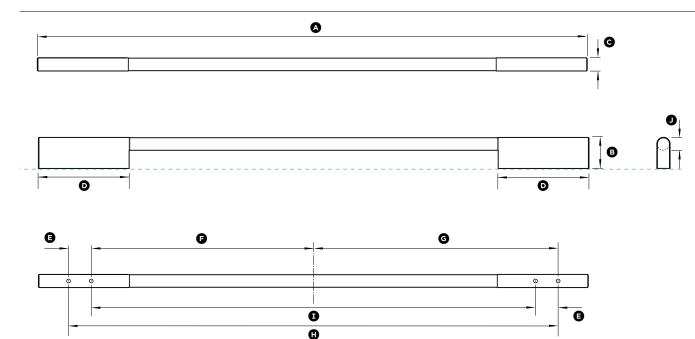
*DishDrawer Double - the dimensions are the same for both handles

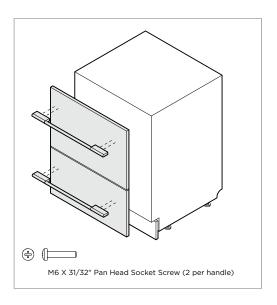
*Suits standard 3/4" (19mm) panel. Thicker panels may require counterboring or longer screws

Note:

Single DishDrawer requires one handle kit, double DishDrawer requires two handle kits.

INDICATES PRODUCT DATUM --





Round Handle AHSOBDD60S

For Models:

DD24DI9 N, DD24DHI9 N, DD24DTI9 N, DD24DTX6II, DD24DTX6HI1

Compatible with door panel kits:

Round Handle for Door Panel Kits ADDD24DPX, ADDD24DTPX

Handle Dimensions	inch	mm
Overall length of handle	22 1/4	565
® Overall depth of handle	1 5/8	41
© Overall height of handle	21/32	17
Dength of off-stand	3 15/16	100
© Distance between attachment holes between each off-stand	1 1/4	32
© Distance from centerline to inner attachment holes	8 1/2	216
© Distance from centerline to outer attachment holes	9 25/32	248.5
Distance between inner attachment holes	17	432
① Distance between outer attachment holes	19 9/16	497
Thickness of handle rail	5/8	16

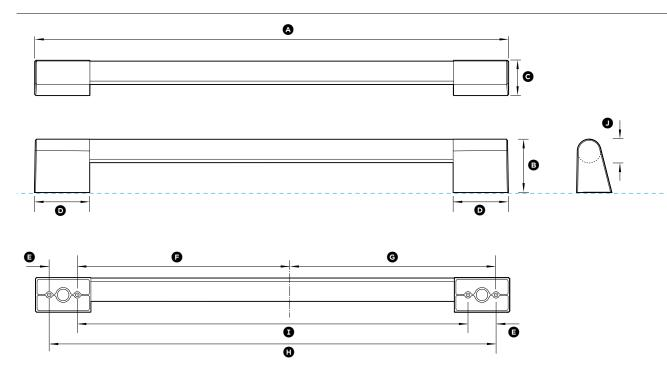
*DishDrawer Double - the dimensions are the same for both handles

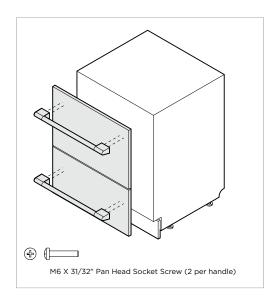
*Suits standard 3/4" (19mm) panel. Thicker panels may require counterboring or longer screws

Note:

Single DishDrawer requires one handle kit, double DishDrawer requires two handle kits.

INDICATES PRODUCT DATUM --





Professional Flush Handle AHP3DWDDSX
Professional Flush Handle Brass AHP3DDW24BA
Professional Flush Handle Dark Copper AHP3DDDW24DC

For Models:

DD24DI9 N, DD24DHI9 N, DD24DTI9 N, DD24DTX6I1, DD24DTX6HI1

Compatible with door panel kits:

Professional Round Flush Handle for Door Panel Kits ADDD24DPX, ADDD24DTPX

Handle Dimensions	inch	mm
Overall length of handle	20 9/32	515
Overall depth of handle	2 9/32	58
© Overall height of handle	1 1/2	38
Dength of off-stand	2 3/8	60
© Distance between attachment holes between each off-stand	1 1/4	32
© Distance from centerline to inner attachment holes	8 1/2	216
© Distance from centerline to outer attachment holes	9 25/32	248.5
⊕ Distance between inner attachment holes	17	432
① Distance between outer attachment holes	19 9/16	497
Thickness of handle rail	1	25

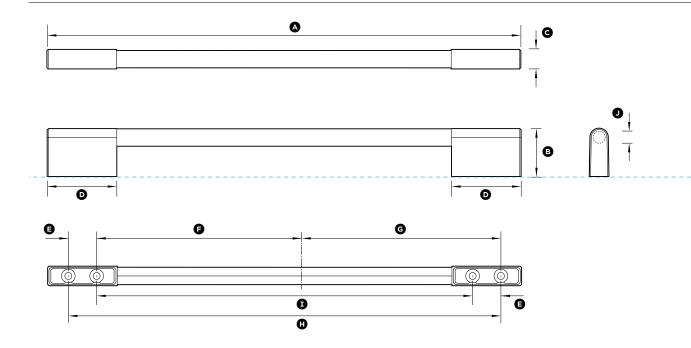
*DishDrawer Double - the dimensions are the same for both handles

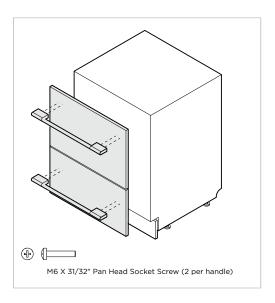
*Suits standard 3/4" (19mm) panel. Thicker panels may require counterboring or longer screws

Note:

Single DishDrawer requires one handle kit, double DishDrawer requires two handle kits.

INDICATES PRODUCT DATUM --





Classic Round Handle AHCLDDDW24X

For Models:

DD24DI9 N, DD24DHI9 N, DD24DTI9 N, DD24DTX6I1, DD24DTX6HI1

Compatible with door panel kits:

Classic Round Handle for Door Panel Kits ADDD24DPX, ADDD24DTPX

Handle Dimensions	inch	mm
Overall length of handle	21 7/16	544
Overall depth of handle	2 3/16	55
© Overall height of handle	7/8	22
Length of off-stand	3 1/8	80
© Distance between attachment holes between each off-stand	1 1/4	32
© Distance from centerline to inner attachment holes	8 1/2	216
© Distance from centerline to outer attachment holes	9 25/32	248.5
Distance between inner attachment holes	17	432
Distance between outer attachment holes	19 9/16	497
Thickness of handle rail	13/16	20

*DishDrawer Double - the dimensions are the same for both handles

*Suits standard 3/4" (19mm) panel. Thicker panels may require counterboring or longer screws

Note:

Single DishDrawer requires one handle kit, double DishDrawer requires two handle kits.

INDICATES PRODUCT DATUM --